A

An official website of the United States government <u>Here's how you know</u>



Portal.

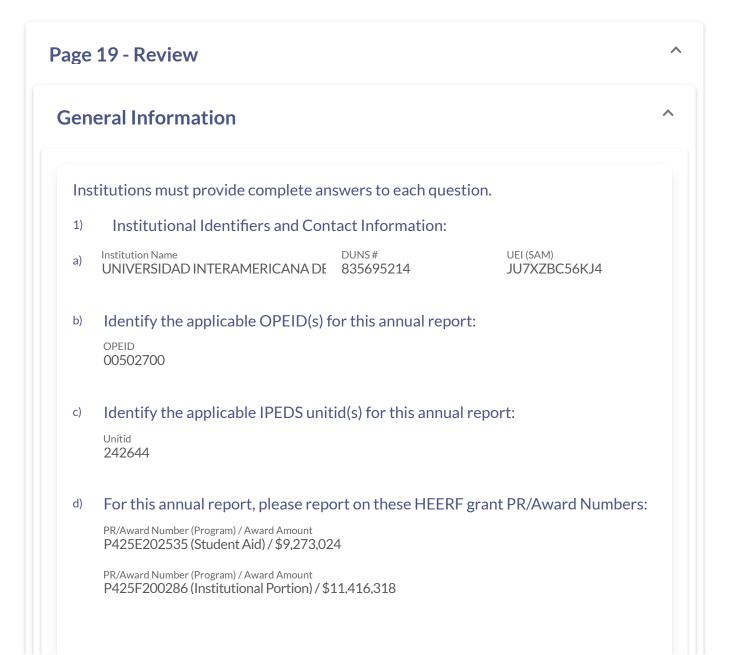


U.S. DEPARTMENT OF EDUCATION Education Stabilization Fund

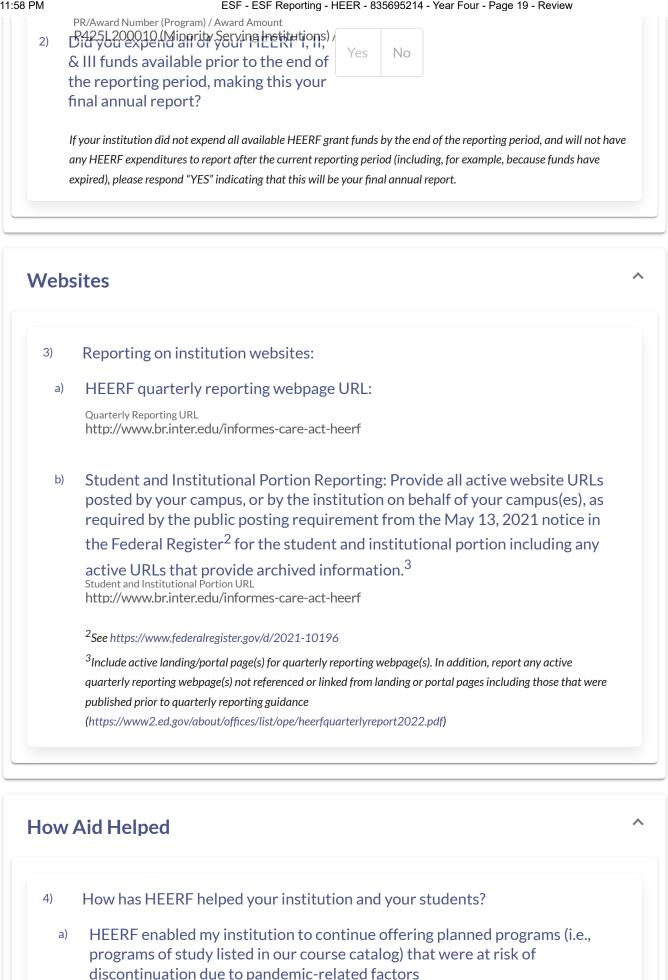
ESF / ESF Reporting / HEER - 835695214 - Year Four - Page 19 - Review

HEER Recipient Reporting Data Collection -Year Four

Submitted: Negron-Berrios, Juan - 6/21/2024, 5:36:28 PM



Submitted



Strongly disagree	Disagree	Neutral	Agree	Strongly agree	N/A	Unable to Determin
						uition, fees, books, suppli grants, merit scholarship
c) HEERF en with electr					led by	providing them
Strongly disagree	Disagree	Neutral	Agree	Strongly agree	N/A	Unable to Determine
	out due to p					o were at risk of direct financial
Strongly disagree	Disagree	Neutral	Agree	Strongly agree	N/A	Unable to Determine
e) HEERF en	abled my in rs at full sa	nstitution lary levels	to keep	Strongly agree faculty, staff, e ere at risk of un	mploye	ees, and
e) HEERF en contractor	abled my in rs at full sa	nstitution lary levels	to keep	faculty, staff, e	mploye	ees, and
e) HEERF en contractor pandemic- Strongly disagree f) HEERF en	abled my in rs at full sa related fac Disagree abled my in	nstitution lary levels ctors Neutral	to keep s who we Agree to purch	faculty, staff, e ere at risk of un	mploye employ N/A	ees, and yment due to Unable to Determine
e) HEERF en contractor pandemic- Strongly disagree f) HEERF en	abled my in rs at full sa related fac Disagree abled my in	nstitution lary levels ctors Neutral	to keep s who we Agree to purch	faculty, staff, e ere at risk of un ^{Strongly agree} nase COVID te	mploye employ N/A	ees, and yment due to Unable to Determine
 e) HEERF encontractor pandemic- Strongly disagree f) HEERF encontractor pandemic- 	abled my in rs at full sa related fac Disagree abled my in ealthcare no	nstitution lary levels ctors Neutral nstitution eeded to l	to keep s who we Agree to purch help stud	faculty, staff, e ere at risk of un ^{Strongly agree} nase COVID te dents and facul	mploye employ N/A sts, hea ty	ees, and yment due to Unable to Determine alth screening,
 e) HEERF encontractor pandemic- Strongly disagree f) HEERF encontractor pandemic- 	abled my in rs at full sa related fac Disagree abled my in ealthcare m Disagree	nstitution lary levels ctors Neutral nstitution eeded to l	to keep s who we Agree to purch help stud	faculty, staff, e ere at risk of un ^{Strongly agree} nase COVID te dents and facul	mploye employ N/A sts, hea ty	ees, and yment due to Unable to Determine alth screening,

11:58 PM		ESF - ESF Reporting - H	IEER - 83	35695214	Year Four - Page 19 - Review	
	a)	Checks	Yes	No		
	b)	Electronic funds transfer /Direct deposit	Yes	No		
	c)	Debit cards	Yes	No		
	d)	Payment apps	Yes	No		
	e)	Other	Yes	No		
	7)	Did your institution provide any instructions, directions, or guidance to students (e.g., FAQs) about the	Yes	No		
	7)		Yes	No		
		emergency financial aid grants upon disbursement?				

Upload PDF/MS Word document instructions, directions, or guidance. Include screenshots of relevant websites

The grantee has uploaded 5 file(s) in response to this question.

File Name	Size	Last Modified
1-faq-crrsaa-2021 (1) (1).pdf	90.7 KB	6/10/2024, 4:52:12 AM
2-carta-estudiantes-crrsaa-03022021	388.7	6/10/2024, 4:52:13
(1).pdf	KB	AM
3-faq-arp-act-2021 (1).pdf	113.4 КВ	6/10/2024, 4:52:12 AM
4-carta-estudiantes-arp-act-09162021	130.1	6/10/2024, 4:52:12
(1).pdf	KB	AM
5-carta-estudiantes-arp-act-12092021	121.5	6/10/2024, 4:52:12
(1).pdf	КВ	AM

Emergency Grants - Counts, Student, and Institution Funds

~

8) What percentage of students received emergency grants and how much did students receive in emergency grants by fund type and student type? *Note: Institutions must provide complete answers to each question.*

a) Complete the following table:

When IPEDS definitions apply (categories labeled with "(IPEDS categories)" in the form), use the same category for each student that is used to report to IPEDS. For the second and third annual HEERF reports (reporting on calendar years 2021 and 2022 in early 2022 and early 2023 respectively), if a student is not reported to IPEDS, for example because they are not enrolled for credit in courses that could lead to an award, then report that student under "Students not categorized in IPEDS." In the fourth, and fifth annual HEERF reports "Students not categorized in IPEDS" will no longer be an option in the form and institutions will need to track all of their students (regardless of if they would be included in IPEDS enrollment counts) and categorize them using the IPEDS classification methodology

Emergency Financial Aid Grants Awarded to Students: Report only disbursements related to Emergency Financial Aid Grants including using those grants to satisfy outstanding accounts. Any disbursements unrelated to Emergency Financial Aid Grants should not be included in the reported expenditures

Number of Students How many students were enrolled? (unduplicated count for the reporting period)

Number of Undergraduate₆ full-time₈ Pell grant recipients₉

854

Number of Undergraduate₆ full-time₈ Non-Pell grant recipients₁₀

82

Number of Undergraduate₆ part-time Pell grant recipients

216

Number of Undergraduate₆ part-time Non-Pell grant recipients

96

Number of Graduate full-time recipients

76

Number of Graduate part-time recipients

21

Number of Other7 recipients

0

Total number of Students

1,345

Number of HEERF Student Recipients – Emergency Grants to Students (unduplicated) How many students received HEERF emergency financial aid grants? (unduplicated across all HEERF sections)

Number of Undergraduate₆ full-time₈ Pell grant recipients₉

78

Number of Undergraduate₆ full-time₈ Non-Pell grant recipients₁₀

16

Number of Undergraduate₆ part-time Pell grant recipients

24

Number of Undergraduate₆ part-time Non-Pell grant recipients

15

Number of Graduate full-time recipients

3

Number of Graduate part-time recipients

3

Number of Other7 recipients

0

Total number of Students

139

HEERF (a)(1) Student Aid Portion Amount Disbursed What was the amount disbursed directly to students as Emergency Financial Aid Grants?

Amount disbursed to Undergraduate₆ full-time₈ Pell grant recipients₉

\$0.00

Amount disbursed to Undergraduate₆ full-time₈ Non-Pell grant recipients₁₀

\$0.00

Amount disbursed to Undergraduate₆ part-time Pell grant recipients

\$0.00

Amount disbursed to₆ part-time Non-Pell grant recipients

Amount disbursed to Graduate full-time recipients

\$0.00

Amount disbursed to Graduate part-time recipients

\$0.00

Amount disbursed to Other₇ recipients

\$0.00

Total amount disbursed to Students

\$0.00

HEERF (a)(1) Student Aid Portion Amount Disbursed

What was the amount of Emergency Financial Aid Grants applied to satisfy student's outstanding account balance upon receiving affirmative written consent from students to do so?

If funds were not used for this purpose, report \$0. Include only amounts that benefited students who directly received Emergency Financial Aid Grants.

Amount disbursed to Undergraduate₆ full-time₈ Pell grant recipients₉

\$0.00

Amount disbursed to Undergraduate₆ full-time₈ Non-Pell grant recipients₁₀

\$0.00

Amount disbursed to Undergraduate₆ part-time Pell grant recipients

\$0.00

Amount disbursed to Undergraduate₆ part-time Non-Pell grant recipients

\$0.00

Amount disbursed to Graduate full-time recipients

Amount disbursed to Graduate part-time recipients \$0.00 Amount disbursed to Other₇ recipients \$0.00 Total amount disbursed to Students \$0.00 HEERF (a)(1) Institutional Portion Amount Disbursed What was the amount disbursed directly to students as Emergency Financial Aid Grants? Amount disbursed to Undergraduate₆ full-time₈ Pell grant recipients₉ \$15,959.21 Amount disbursed to Undergraduate₆ full-time₈ Non-Pell grant recipients₁₀ \$19,696.18 Amount disbursed to Undergraduate₆ part-time Pell grant recipients \$5,590.12 Amount disbursed to Undergraduate₆ part-time Non-Pell grant recipients \$10,351.50 Amount disbursed to Graduate full-time recipients \$461.25 Amount disbursed to Graduate part-time recipients \$1,562.00

Amount disbursed to Other₇ recipients

Total amount disbursed to Students

\$53,620.26

HEERF (a)(1) Institutional Portion Amount Disbursed

What was the amount of Emergency Financial Aid Grants applied to satisfy student's outstanding account balances upon receiving affirmative written consent from students to do so? If funds were not used for this purpose, report \$0. Include only amounts that benefited students who directly received Emergency Financial Aid Grants.

If funds were used to discharge account balances as lost revenue using institutional funds without affirmative written consent, do not report here, report in 9b as unpaid student accounts receivable or other student account debts.

Amount disbursed to Undergraduate₆ full-time₈ Pell grant recipients₉

\$0.00

Amount disbursed to Undergraduate₆ full-time₈ Non-Pell grant recipients₁₀

\$0.00

Amount disbursed to Undergraduate₆ part-time Pell grant recipients

\$0.00

Amount disbursed to Undergraduate₆ part-time Non-Pell grant recipients

\$0.00

Amount disbursed to Graduate full-time recipients

\$0.00

Amount disbursed to Graduate part-time recipients

\$0.00

Amount disbursed to Other7 recipients

\$0.00

Total amount disbursed to Students

\$0.00

⁶For students in both undergraduate and graduate categories, classify as a graduate student.

⁷Students that are not considered undergraduate or graduate students, for example, non-credit students.

⁸For students who had multiple enrollment intensities, classify as full-time.

⁹Designate the student as a Pell grant recipient if the student was a Pell grant recipient at any time within the applicable reporting period.

¹⁰Includes non-FAFSA filers.

Emergency Grants - (a)(2), (a)(3), and (a)(4) Funds

Emergency Grants - Min/Max, Calculated Totals, and Averages

Emergency Grants - Title IV

Emergency Grants - Race/Ethnicity

- 8) What percentage of students received emergency grants and how much did students receive in emergency grants by fund type and student type? Note: Institutions must provide complete answers to each question.
- d) What number of students were enrolled, what number received emergency grants, and how much grant aid did the students receive by IPEDS race/ethnicity categories?

American Indian or Alaska Native

Enrolled student count (unduplicated)

0

Number of students who received at least one Emergency Financial Aid Grant (unduplicated)

0

What was the total amount of Emergency Financial Aid Grants disbursed to students through all HEERF funds?

 \sim

~

\$0.00

Average HEERF Amount Awarded

Asian

Enrolled student count (unduplicated)

0

Number of students who received at least one Emergency Financial Aid Grant (unduplicated)

0

What was the total amount of Emergency Financial Aid Grants disbursed to students through all HEERF funds?

\$0.00

Average HEERF Amount Awarded

Black or African American

Enrolled student count (unduplicated)

2

Number of students who received at least one Emergency Financial Aid Grant (unduplicated)

0

What was the total amount of Emergency Financial Aid Grants disbursed to students through all HEERF funds?

Average HEERF Amount Awarded

Hispanic/Latino

Enrolled student count (unduplicated)

1,341

Number of students who received at least one Emergency Financial Aid Grant (unduplicated)

139

What was the total amount of Emergency Financial Aid Grants disbursed to students through all HEERF funds?

\$53,620.26

Average HEERF Amount Awarded

\$385.76

Native Hawaiian or Other Pacific Islander

Enrolled student count (unduplicated)

1

Number of students who received at least one Emergency Financial Aid Grant (unduplicated)

0

What was the total amount of Emergency Financial Aid Grants disbursed to students through all HEERF funds?

\$0.00

Average HEERF Amount Awarded

White

Enrolled student count (unduplicated)

1

Number of students who received at least one Emergency Financial Aid Grant (unduplicated)

0

What was the total amount of Emergency Financial Aid Grants disbursed to students through all HEERF funds?

\$0.00

Average HEERF Amount Awarded

Two or more races

Enrolled student count (unduplicated)

0

Number of students who received at least one Emergency Financial Aid Grant (unduplicated)

0

What was the total amount of Emergency Financial Aid Grants disbursed to students through all HEERF funds?

\$0.00

Average HEERF Amount Awarded

Race/ethnicity unknown

Enrolled student count (unduplicated)

0

Number of students who received at least one Emergency Financial Aid Grant (unduplicated)

0

What was the total amount of Emergency Financial Aid Grants disbursed to students through all HEERF funds?

\$0.00

Average HEERF Amount Awarded

Nonresident alien

Enrolled student count (unduplicated)

0

Number of students who received at least one Emergency Financial Aid Grant (unduplicated)

0

What was the total amount of Emergency Financial Aid Grants disbursed to students through all HEERF funds?

\$0.00

Average HEERF Amount Awarded

Students not categorized in IPEDS

Enro	olled student count (unduplicated)	
0		
	nber of students who received at least one Emergency Financial Aid Grant luplicated)	
0		
	at was the total amount of Emergency Financial Aid Grants disbursed to students ugh all HEERF funds?	
\$0.0	0	
Aver	rage HEERF Amount Awarded	
Emer	gency Grants – Gender and Age	
	gency Grants – Gender and Age autional Expenditures	
Instit		
Instit Lost I	utional Expenditures	
Instit Lost I Enrol	autional Expenditures Revenue	
Instit Lost I Enrol	autional Expenditures Revenue Ilment - Academic	

 $\mathbf{\wedge}$

Current reporting year

a) Complete the following table for the applicable reporting period

Gender (IPEDS categories)
WOMEN

Number of degree/certificate seeking students

Degree/Cert Seeking Students 841

Number of degree/certificate seeking students who completed a program at your institution

Students Completed 184

Number of degree/certificate seeking students who did not complete but were still enrolled at your institution (i.e., last enrollment record at the end of the reporting period is not a withdraw record)

Students Did Not Complete 476

Number of degree/certificate seeking students who did not complete and withdrew from your institution (i.e., no completion record and the last enrollment record at the end of the reporting period is a withdraw record)

Students Withdrew 181

Gender (IPEDS categories) MEN

Number of degree/certificate seeking students

Degree/Cert Seeking Students 450

Number of degree/certificate seeking students who completed a program at your institution

Students Completed 68

Number of degree/certificate seeking students who did not complete but were still enrolled at your institution (i.e., last enrollment record at the

end of the reporting period is not a withdraw record) Students Did Not Complete 275

Number of degree/certificate seeking students who did not complete and withdrew from your institution (i.e., no completion record and the last enrollment record at the end of the reporting period is a withdraw record)

Students Withdrew 107

Age (IPEDS categories) AGES 25 AND OLDER

Number of degree/certificate seeking students

Degree/Cert Seeking Students 325

Number of degree/certificate seeking students who completed a program at your institution

Students Completed 89

Number of degree/certificate seeking students who did not complete but were still enrolled at your institution (i.e., last enrollment record at the end of the reporting period is not a withdraw record)

Students Did Not Complete 150

Number of degree/certificate seeking students who did not complete and withdrew from your institution (i.e., no completion record and the last enrollment record at the end of the reporting period is a withdraw record)

Students Withdrew 86

Age (IPEDS categories) AGES 24 AND YOUNGER

Number of degree/certificate seeking students

Degree/Cert Seeking Students 966

Number of degree/certificate seeking students who completed a program at your institution

Students Completed 163

Number of degree/certificate seeking students who did not complete but were still enrolled at your institution (i.e., last enrollment record at the end of the reporting period is not a withdraw record)

Students Did Not Complete 601

Number of degree/certificate seeking students who did not complete and withdrew from your institution (i.e., no completion record and the last enrollment record at the end of the reporting period is a withdraw record)

Students Withdrew 202

Age (IPEDS categories) AGE NOT AVAILABLE IN ADMINISTRATIVE RECORDS (E.G., IPEDS, FAFSA, ETC.)

Number of degree/certificate seeking students

```
Degree/Cert Seeking Students
0
```

Number of degree/certificate seeking students who completed a program at your institution

Students Completed

Number of degree/certificate seeking students who did not complete but were still enrolled at your institution (i.e., last enrollment record at the end of the reporting period is not a withdraw record)

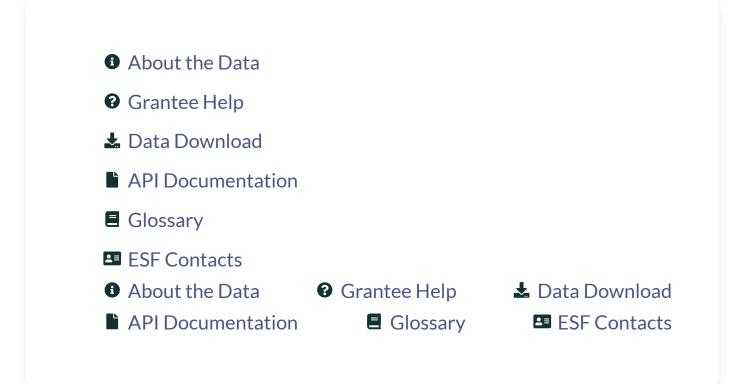
Students Did Not Complete 0

Number of degree/certificate seeking students who did not complete and withdrew from your institution (i.e., no completion record and the last enrollment record at the end of the reporting period is a withdraw record)

Students Withdrew Ω



Site Resources





Website Policies

Looking for U.S. government information and services? **Visit USA.gov** Looking for U.S. government information and services?**Visit USA.gov**

U.S. Department of Education



U.S. Department of Education

